Forged-Body Needle Valves

10 000 psig (689 bar)

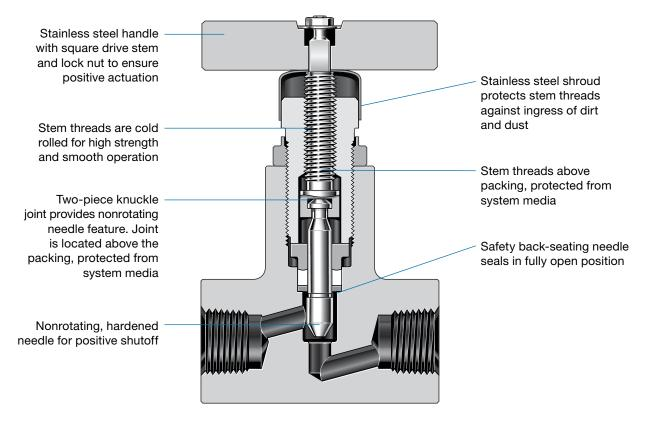


F10 Series

- Working pressures up to 10 000 psig (689 bar)
- Straight, angle, and oblique configurations
- Temperatures up to 400°F (204°C) with PTFE packing; up to 850°F (454°C) with graphite packing
- F316/F316L stainless steel forged body



Features



Materials of Construction

Component	Grade/ASTM Specification	
Body	F316/316L SS/ A182	
Needle, gland ring	S17400 SS/A564 condition H1150D	
Packing	PTFE or graphite	
Lubricant	Molybdenum disulfide in hydrocarbon carrier	
Gland nut, shroud, stem, gland, handle, handle lock nut, handle washer, gland lock nut	316 SS	

Wetted components listed in italics.

Pressure-Temperature Ratings

	Packing Material		
	PTFE	Graphite	
Temperature, °F (°C)	Working Pressure, psig (bar)		
0 (-17) to 200 (93) 300 (148) 400 (204) 500 (260)	10 000 (689) 8 000 (551) 6 000 (413)	10 000 (689) 9 050 (623) 8 150 (561) 7 380 (509)	
600 (315) 700 (371) 800 (426) 850 (454)	-	6 666 (459) 6 000 (413) 5 333 (367) 5 000 (344)	

Testing

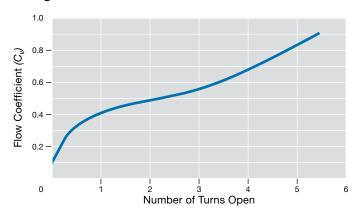
Every Swagelok® F10 series valve assembly is factory tested hydrostatically. A shell test is performed at 1.5 times maximum rated working pressure, and a seat test is performed at 1.1 times maximum rated working pressure, in accordance with BS EN 12266-1 (formerly BS 6755 part 1).



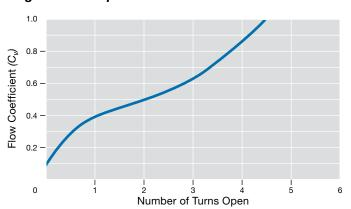
Flow Data

Flow Coefficient at Turns Open

Straight Pattern



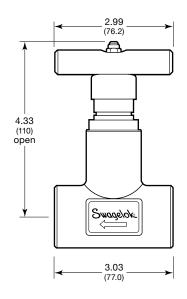
Angle and Oblique Pattern

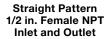


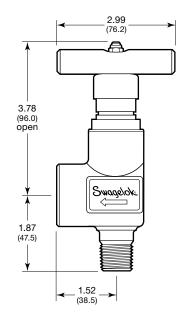
Ordering Information and Dimensions

Dimensions, in inches (millimeters) are for reference only and are subect to change.

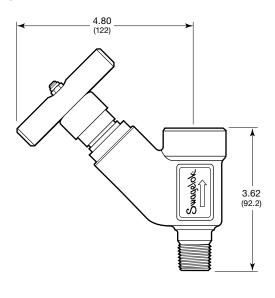
Orifice (All Patterns) - 0.27 (7.0)







Angle Pattern 1/2 in. Male NPT Inlet 1/2 in. Female NPT Outlet



Oblique Pattern 1/2 in. Male NPT Inlet 1/2 in. Female NPT Outlet

	Ordering Numbers		
Packing Material	Straight Pattern	Angle Pattern	Oblique Pattern
PTFE	FS4NAT	FGN44NAT	FYN44NAT
Graphite	FS4NCT	FGN44NCT	FYN44NCT



Options

Antitamper Handle

The antitamper handle reduces the risk of human error and deliberate tampering. The valve can be operated with the antitamper key, sold separately.

To order valves with antitamper handles, add -AT to the valve ordering number.

Example: FS4NAT-AT

Stainless Steel Round Lockable Handle

The round handle accommodates shackle diameters 0.25 in. (6.4 mm) or smaller and can lock the valve in any position. It is available only on straight- and angle-pattern valves.

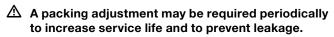
To order valves with stainless steel

lockable handles, replace T with L to the valve ordering number.

Example: FS4NAL

Additional Valve Body Materials

Other materials, including carbon steel and 25Cr super duplex stainless steel, are available upon request. Contact your authorized Swagelok sales and service representative.



may have a higher initial actuation torque.

⚠ To increase service life, ensure proper valve performance, and prevent leakage, apply only as much torque as is required to achieve positive shutoff.

Safe Product Selection

When selecting a product, the total system design must be considered to ensure safe, trouble-free performance. Function, material compatibility, adequate ratings, proper installation, operation, and maintenance are the responsibilities of the system designer and user.

⚠ WARNING

Do not mix/interchange Swagelok products or components not governed by industrial design standards, including Swagelok tube fitting end connections, with those of other manufacturers.

Accessories

Antitamper Key

The antitamper key is needed to operate the antitamper handle.

Ordering number: K-S007240





Warranty Information Swagelok products are backed by The Swagelok Limited Lifetime Warranty. For a copy, visit swagelok.com or contact your authorized Swagelok representative.